

Model 375XL

Reduced Pressure Principle Assembly

Application

Ideal for use where Lead-Free* valves are required. Designed for installation on potable water lines to protect against both backsiphonage and backpressure of contaminated water into the potable water supply. Assembly shall provide protection where a potential health hazard exists.

Standards Compliance

- · ASSE® Listed 1013
- · IAPMO® Listed
- CSA® Certified B64.4
- AWWA compliant C511
- Approved by the Foundation for Cross Connection Control and Hydraulic Research at the University of Southern California
- UL® Classified (less shut-off valves only, 3/4"-2")
- · C-UL® Classified (less shut-off valves only, 3/4"-2")
- Meets the requirements of NSF/ANSI 61*
- *(0.25% MAX. WEIGHTED AVERAGE LEAD CONTENT)

Materials

Housing Reinforced Nylon, FDA approved Fasteners Stainless Steel, 300 Series Elastomers Silicone (FDA Approved)
Buna Nitrile (FDA Approved)

Internals Delrin, Nylon

Springs Stainless Steel, 300 series

Ball Valves Low Lead Cast Bronze, ASTM B 584

Struts Stainless Steel, 300 Series

Features

Sizes: 1/2", 3/4", 1", 1-1/4", 1-1/2", 2"

Maximum working water pressure 175 PSI
Maximum working water temperature 180°F
Hydrostatic test pressure 350 PSI
End connections Threaded FNPT ANSI B1.20.1

LEAD FREE
PRODUCTS

UPC

R NSF/ANSI 61

Options

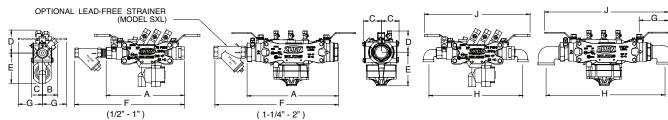
(Suffixes can be combined)

- with full port QT ball valves (standard)
- □ L less ball valves, male pipe thread (3/4" 2" only)
 □ S with Model SXL lead-free bronze "Y" type
- strainer
- □ FT with integral male 45° flare SAE test fitting
 □ AG with air gap
- ☐ SAG with Model SXL lead-free bronze "Y" strainer
- and air gap
 □ BOF with Blow out/Flush fitting
- ☐ B with black fusion epoxy coated ball valves &
 - struts for theft protection
- □ PF with Z-Bite[™] push fit connections* (1/2" -1"
 - only)
- □ PR with Z-Press[™] press fit connections*

Accessories

- □ Repair kits
- ☐ Thermal expansion tank (Mdl. XT)
- ☐ Soft seated check valve (Mdl. 40XL2)
- ☐ Shock arrester (Model 1250XL)
- ☐ QT-SET Quick Test Fitting Set
- ☐ Blow out / Flush fitting (RK34-375BOF (1/2" or 3/4"),
 - RK1-375BOF or RK114-350-375BOF)

MODELS 375XLSE



Dimensions & Weights (do not include pkg.)

		DIMENSIONS (approximate)																WEIGHT							
MODEL 375XL SIZE		A		A LESS BALL VALVES		В		С		D		E		F		G		н		J		LESS BALL VALVES		WITH BALL VALVES	
in.	mm	in.	mm	in.	mm	in.	mm	in.	mm	in.	mm	in.	mm	in.	mm	in.	mm	in.	mm	in.	mm	lbs.	kg	lbs.	kg
1/2	20	8 7/8	225	n/a	n/a	1 15/16	49	1 3/8	35	2 15/16	75	3 7/8	98	12 1/4	311	3	76	10 7/8	276	12 1/4	311	4.7	2.1	5.7	2.6
3/4	20	8 7/8	225	7 1/8	181	1 15/16	49	1 3/8	35	2 15/16	75	3 7/8	98	12 5/8	321	3	76	11	279	12 1/4	311	4.7	2.1	5.7	2.6
1	25	11 3/16	284	8 7/8	225	2 1/4	57	1 13/16	46	3 7/16	87	4	102	14 9/16	370	4	102	13 3/4	349	15 1/4	387	8.2	3.7	9.7	4.4
1-1/4	32	14 7/8	378	14 3/8	367	3 3/8	86	3 1/8	80	3 3/4	95	5 3/4	146	20 1/2	521	3 3/4	95	18	457	18 1/2	470	18.7	8.5	20.5	9.3
1-1/2	40	15 1/4	387	14 3/8	367	3 3/8	86	3 1/8	80	3 3/4	95	5 3/4	146	22	559	4 1/2	114	18 3/4	476	20 1/4	514	18.3	8.0	21.5	9.8
2	50	16	406	14 3/8	367	3 3/8	86	3 1/8	80	3 3/4	95	5 3/4	146	24	610	4 3/4	120.7	20 3/4	527	20 3/4	527	19.4	8.8	23.5	10.7

Zurn Industries, LLC | Wilkins

1747 Commerce Way, Paso Robles, CA U.S.A. 93446 Ph. 855-663-9876, Fax 805-238-5766

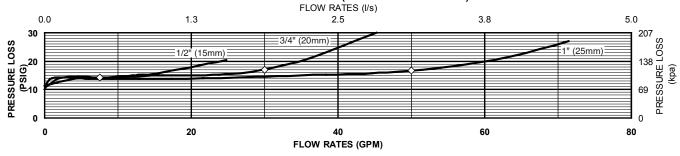
In Canada | Zurn Industries Limited

3544 Nashua Drive, Mississauga, Ontario L4V 1L2 Ph. 905-405-8272, Fax 905-405-1292

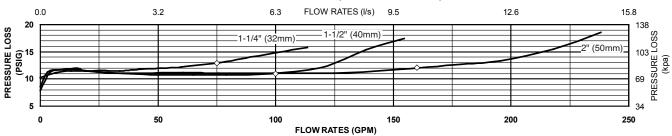
Rev. K Date: 4/17 Document No. BF-375XL Patent No. 6, 513, 543, 7,784,483, & 7,905,250 Product No. Model 375XL

^{*}Fittings ship in box with valve and must be threaded into valve by hand on site.

MODEL 375XL 1/2" - 1" (STANDARD & METRIC)



MODEL 375XL 1-1/4" - 2" (STANDARD & METRIC)



Typical Installation

Local codes shall govern installation requirements. To be installed in accordance with the manufacturers' instructions and the latest edition of the Uniform Plumbing Code. Unless otherwise specified, the assembly shall be mounted at a minimum of 12" (305mm) and a maximum of 30" (762mm) above adequate drains with sufficient side clearance for testing and maintenance. The installation shall be made so that no part of the unit can be submerged.

Relief Valve Discharge Rates

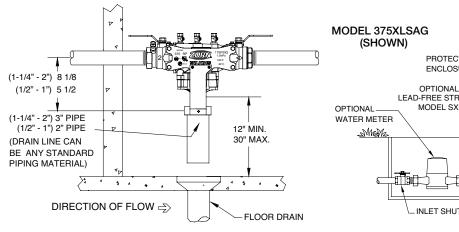
(Worst case condition - If 1st check or relief valve is lodged wide open)

200

(Fig. 150

(Fig. 15

FLOW RATE (U.S. GPM)



MODEL 375XLSAG (SHOWN) PROTECTIVE ENCLOSURE OPTIONAL LEAD-FREE STRAINER MODEL SXL WATER METER INLET SHUT OFF DIRECTION OF FLOW

INDOOR INSTALLATION

OUTDOOR INSTALLATION

Specifications

The Reduced Pressure Principle Backflow Preventer shall be certified to NSF/ANSI 61, ASSE® Listed 1013, rated to 180°F, and supplied with full port ball valves. The main body shall be Nylon and the seat disc elastomers shall be silicone. If installed indoors, the installation shall be supplied with an air gap adapter. The Reduced Pressure Principle Backflow Preventer shall be a ZURN WILKINS Model 375XL.

1747 Commerce Way, Paso Robles, CA U.S.A. 93446 Ph. 855-663-9876, Fax 805-238-5766

In Canada | Zurn Industries Limited

3544 Nashua Drive, Mississauga, Ontario L4V 1L2 Ph. 905-405-8272, Fax 905-405-1292